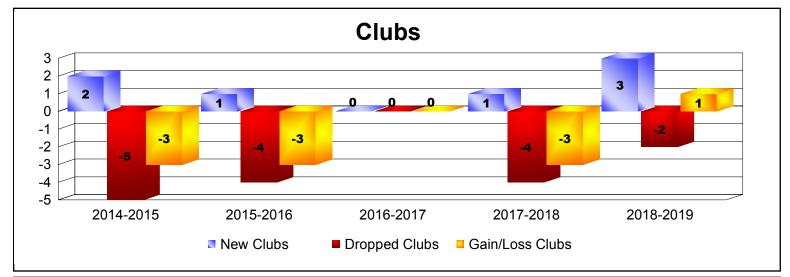
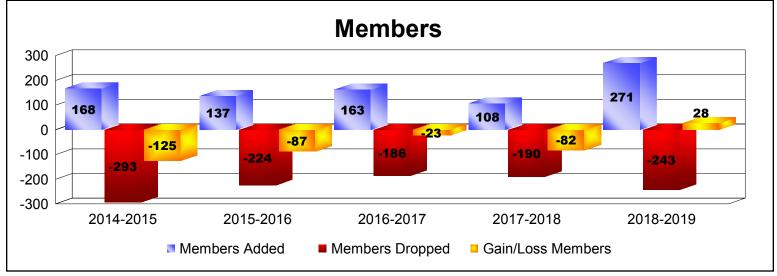
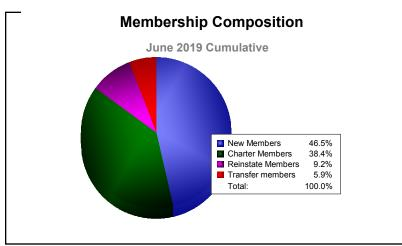
District 117 A

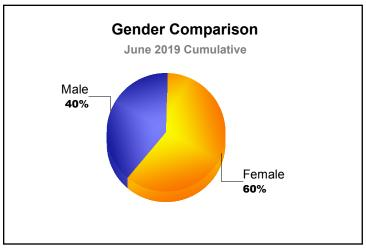
As of June 2019 Cumulative

Year	New Clubs	Dropped Clubs	Gain/ Loss Clubs	New Members	Charter Members	Reinstate Members	Transfer Members	Total Member Added	Total Members Dropped	Gain/ Loss Members
2014-2015	2	-5	-3	70	89	0	9	168	-293	-125
2015-2016	1	-4	-3	73	53	7	4	137	-224	-87
2016-2017	0	0	0	113	14	27	9	163	-186	-23
2017-2018	1	-4	-3	75	25	1	7	108	-190	-82
2018-2019	3	-2	1	126	104	25	16	271	-243	28
Average	1	-3	-2	91	57	12	9	169	-227	-58









MBR0065 Page 1 of 1 10/3/2019 3:08:26PM